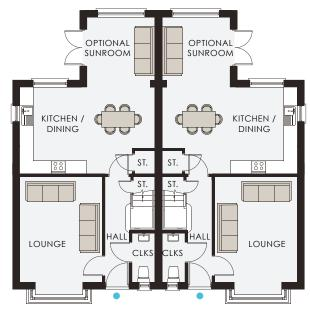


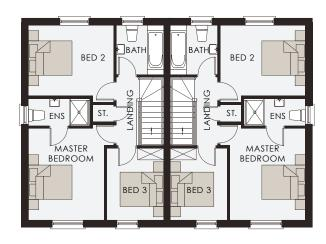
CRANLEIGH

Total Floor Area 1,185 sq ft approx. With Sunroom

1,087 sq ft approx. Without Sunroom




GROUND FLOOR



FIRST FLOOR

TYPE G.1



GROUND FLOOR

Entrance Hall with Store	
Cloakroom	7'0" x 3'3"
Lounge into Bay	16'10" x 11'9"
Kitchen / Dining Max	19'3" x 12'4"
Store in Kitchen	3'4" x 2'10"
Optional Sunroom	9'11" x 9'8"

FIRST FLOOR

Master Bed Max	13'1" x 10'9"
Ensuite	8'9" x 3'10"
Bedroom 2 Max	12'1" x 10'11"
Bedroom 3 Max	10'3" x 8'1"
Bathroom	7'0" x 6'9"
Store	

